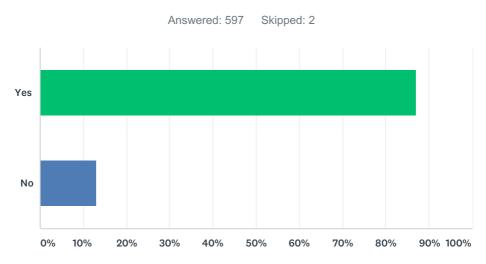
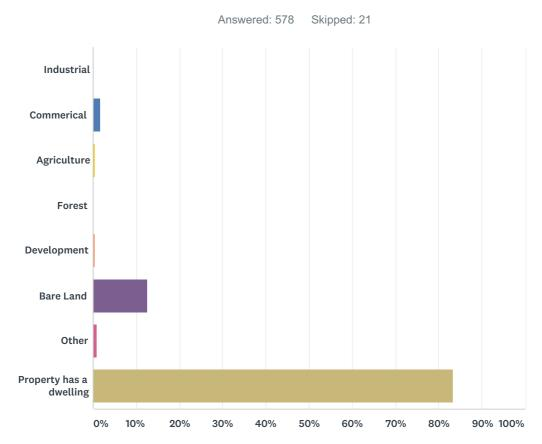
# Q1 Do you own a residential or rural property in the Ruapehu District that has a private dwelling (house) on it?



ANSWER CHOICES	RESPONSES	
Yes	87.10%	520
No	12.90%	77
TOTAL		597

### Q2 If there is no private dwelling on the property you own in the Ruapehu District, please explain what type of property it is, and what it is used for (ie bare land, commercial building etc)?



ANSWER CHOICES	RESPONSES	
Industrial	0.00%	0
Commerical	1.73%	10
Agriculture	0.35%	2
Forest	0.17%	1
Development	0.35%	2
Bare Land	12.46%	72
Other	0.87%	5
Property has a dwelling	83.22%	481
TOTAL		578

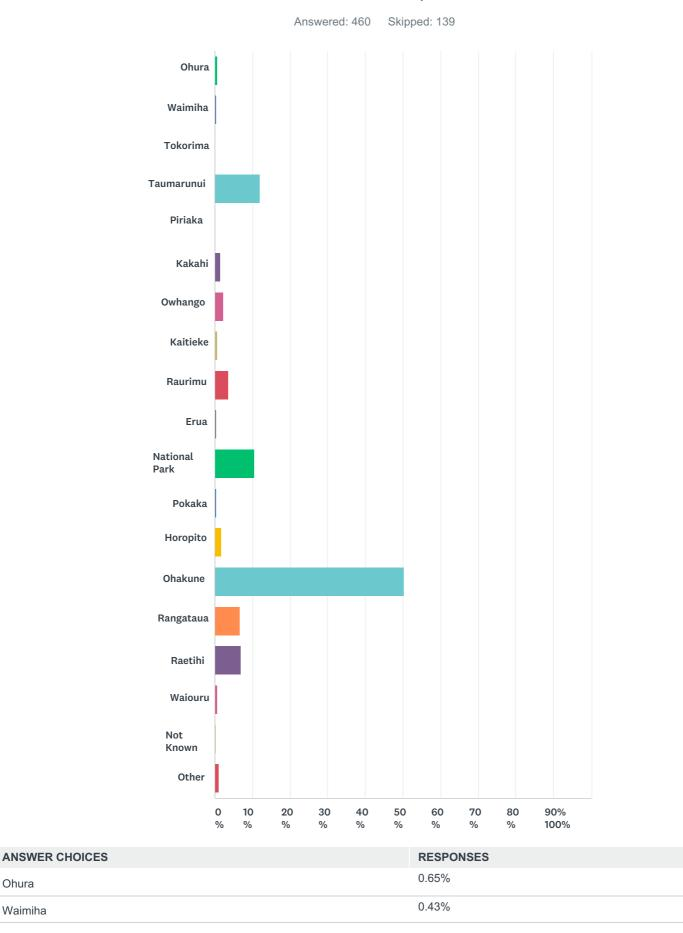
3

2

Ohura

Waimiha

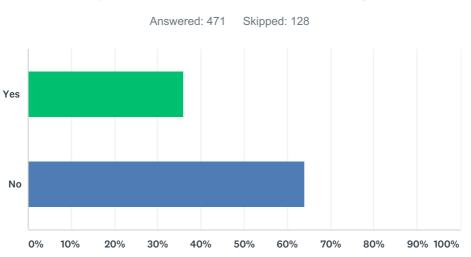
#### Q3 Where is the private dwelling situated (If rural please put in the closest town)?



#### Out of District Rate Payers Survey 2019

#### SurveyMonkey

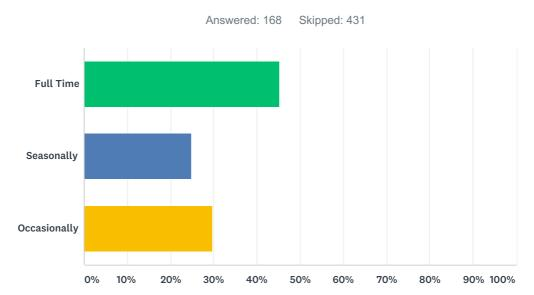
Tokorima	0.00%	0
Taumarunui	11.96%	55
Piriaka	0.00%	0
Kakahi	1.52%	7
Owhango	2.39%	11
Kaitieke	0.65%	3
Raurimu	3.48%	16
Erua	0.43%	2
National Park	10.43%	48
Pokaka	0.43%	2
Horopito	1.74%	8
Ohakune	50.22%	231
Rangataua	6.74%	31
Raetihi	6.96%	32
Waiouru	0.65%	3
Not Known	0.22%	1
Other	1.09%	5
TOTAL		460



### Q4 Do you rent the private dwelling out?

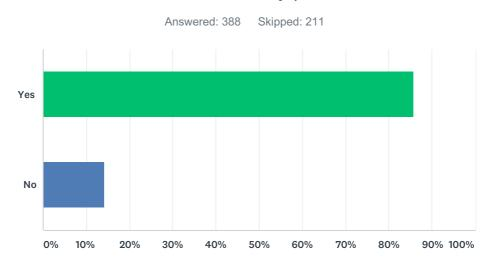
ANSWER CHOICES	RESPONSES	
Yes	35.88%	169
No	64.12%	302
TOTAL		471

## Q5 If yes, Do you rent it out full time, seasonally or just occasionally?

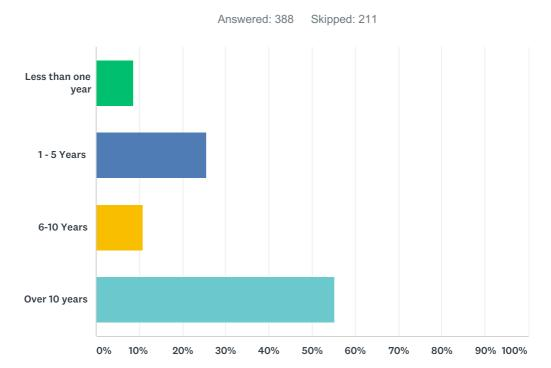


ANSWER CHOICES	RESPONSES	
Full Time	45.24%	76
Seasonally	25.00%	42
Occasionally	29.76%	50
TOTAL		168

#### Q6 Do you consider your private dwelling to be a 'holiday home' (ie is this a second home for you and your family, even if you rent it out 'occasionally')?



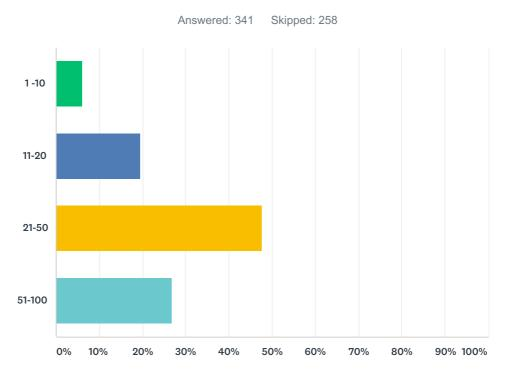
ANSWER CHOICES	RESPONSES	
Yes	85.82%	333
No	14.18%	55
TOTAL		388



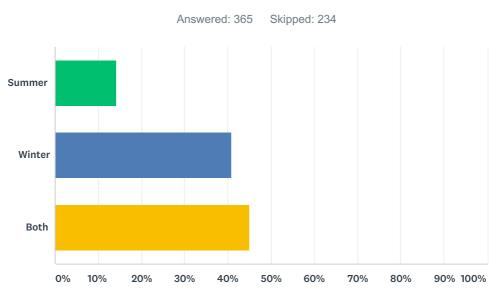
# Q7 How long have you or your family owned the residence?

ANSWER CHOICES	RESPONSES	
Less than one year	8.51%	33
1 - 5 Years	25.52%	99
6-10 Years	10.82%	42
Over 10 years	55.15%	214
TOTAL		388

# Q8 If your private dwelling is a 'holiday home', how many days per year do you or your family/friends spend in Ruapehu?



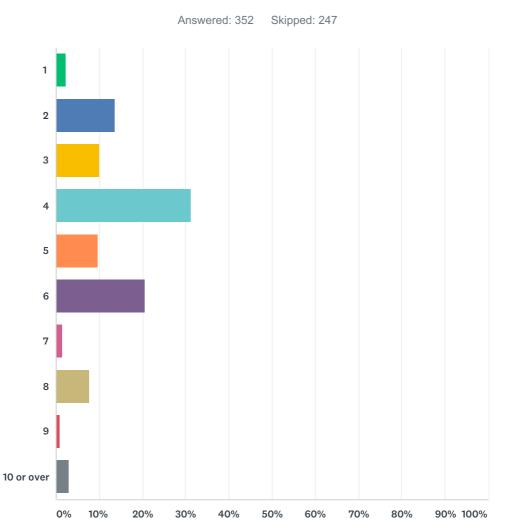
ANSWER CHOICES	RESPONSES	
1 -10	6.16%	21
11-20	19.35%	66
21-50	47.80%	163
51-100	26.69%	91
TOTAL		341



## Q9 Are you more of a 'summer' or 'winter' visitor?

ANSWER CHOICES	RESPONSES	
Summer	14.25%	52
Winter	40.82%	149
Both	44.93%	164
TOTAL		365

# Q10 If your private dwelling is a 'holiday home', how many people usually stay there including you/your family?



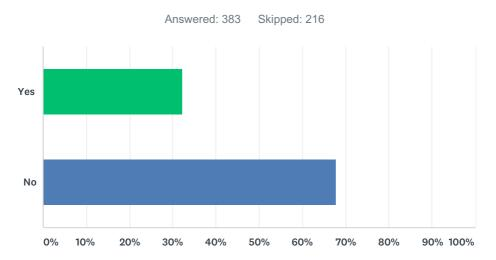
ANSWER CHOICES	RESPONSES	
1	2.27%	8
2	13.64%	48
3	9.94%	35
4	31.25%	110
5	9.66%	34
6	20.45%	72
7	1.42%	5
8	7.67%	27
9	0.85%	3
10 or over	2.84%	10
TOTAL		352

# Q11 What made you choose to have a 'second' or 'holiday' home in Ruapehu (skiing? Hunting etc)?

Answered: 357 Skipped: 242

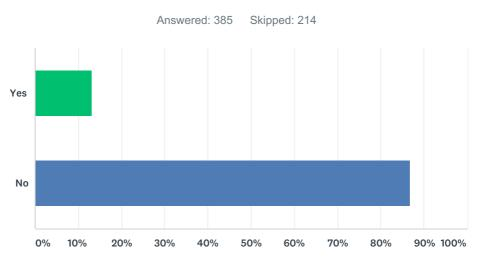
The answers to this question are not available via PDF format. They have been downloaded as an excel spreadsheet. The most common answer was skiing. Tramping, hiking, fishing and mountain biking were also mentioned.

# Q12 Do you ever use or recommend the Visit Ruapehu Website when deciding what to do in Ruapehu?



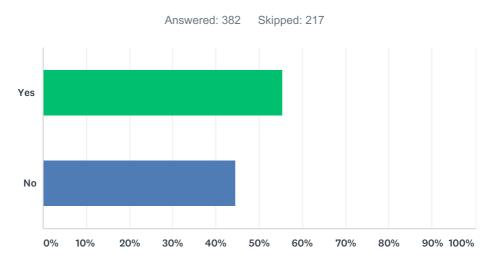
ANSWER CHOICES	RESPONSES	
Yes	32.11%	123
No	67.89%	260
TOTAL		383

## Q13 Do you receive the Visit Ruapehu CONSUMER newsletter?



ANSWER CHOICES	RESPONSES	
Yes	13.25%	51
No	86.75%	334
TOTAL		385

### Q14 Would you welcome the opportunity to learn more about what Visit Ruapehu does and/or attend Tourism/community updates?



ANSWER CHOICES	RESPONSES	
Yes	55.50%	212
No	44.50%	170
TOTAL		382

#### Q15 Do you have any comments

Answered: 105 Skipped: 494

The answers to this question are not available via PDF format. They have been downloaded as an excel spreadsheet. Most feedback received is either requests for service or improvements to infrastructure.